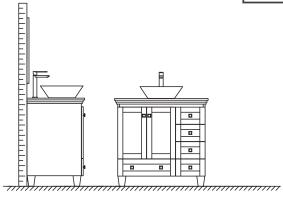
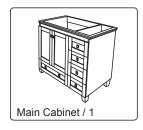
## WYNDHAM COLLECTION

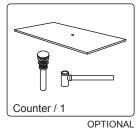


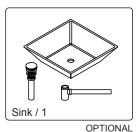
- Prior to installation, please check received items against the "Packing List".
- Please report any missing items to your retailer immediately
- Protect all surfaces from sharp objects, high heat sources, direct prolonged sunlight and chemical hazards.
- · Professional installation recommended.



## PACKING LIST









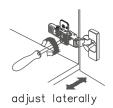


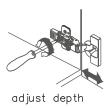
## INSTALLATION AND ADJUSTMENT OF HINGES











REQUIRED TOOLS NOT IN BOX



Tape measure













Spirit Level

Silicone sealant

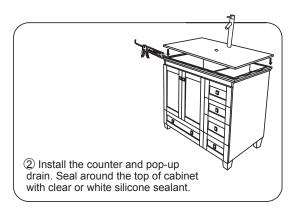
WC-CG8000-36 OVERMOUNT INSTALLATION

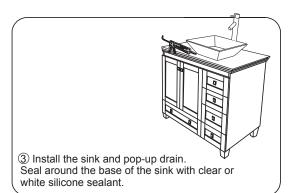


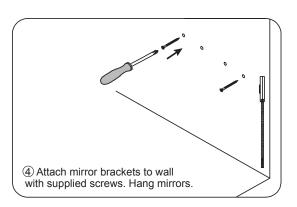
## INSTALLATION INSTRUCTIONS



① Installer must cut appropriately sized hole in back of cabinet to accommodate existing placement of hot&cold wall valves and drains







WC-CG8000-36 OVERMOUNT INSTALLATION