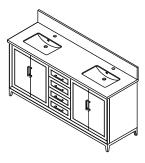


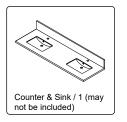
- Prior to installation please check received items against the "Packing List".
 Please report any missing items to your retailer immediately.
- Protect all surfaces from sharp objects, high heat sources, direct prolonged sunlight and chemical hazards.
- Professional installation recommended.
- Please install on a level surface. If minor door and drawer alignment is required, please follow the easy directions on the next page.



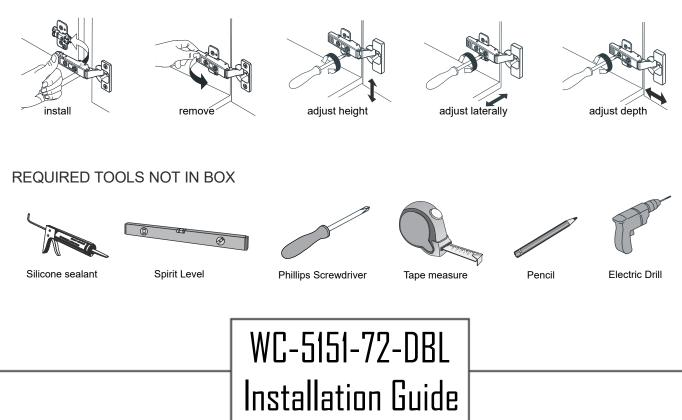
PACKING LIST

(Not all components may be included, depending upon your purchase)

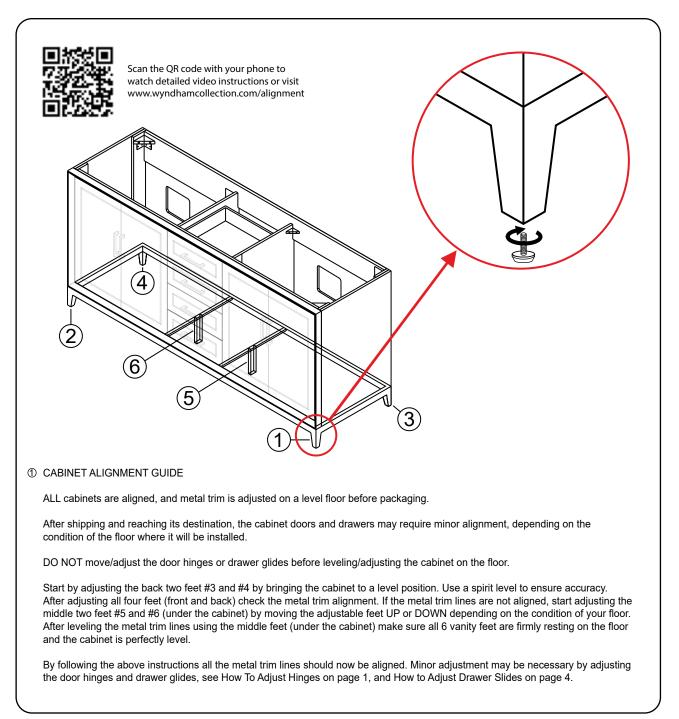


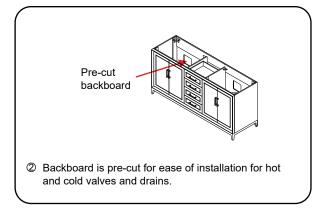


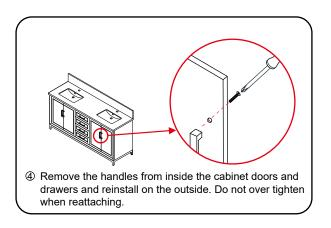
HOW TO ADJUST HINGES (if required)

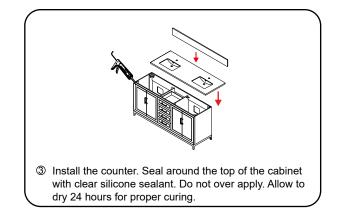


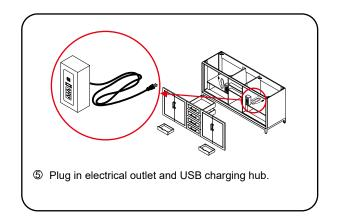
INSTALLATION INSTRUCTIONS





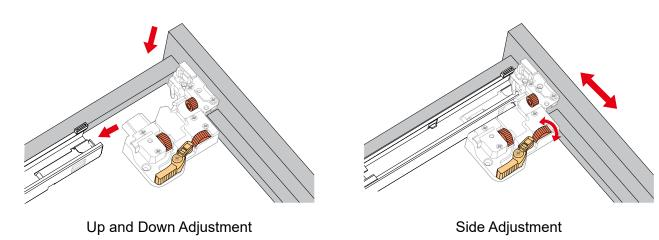


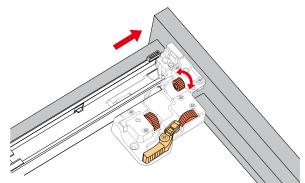






HOW TO ADJUST DRAWER SLIDES (if required)



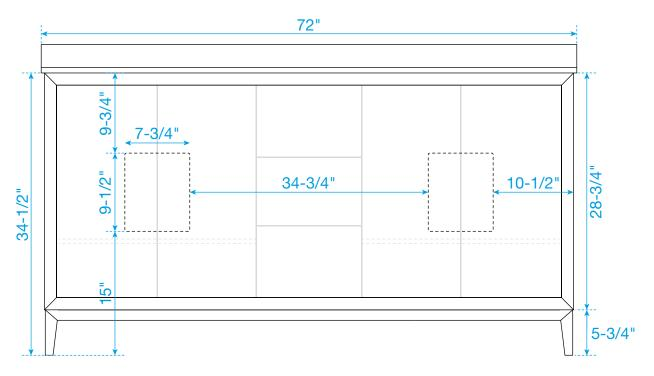


Depth Adjustment



Scan the QR code with your phone to watch detailed video instructions or visit www.wyndhamcollection.com/3dslides

Backboard Cutouts



*Note: All measurements are $\pm 1/4$ ".

Electrical Outlets with Charging Hub

Easy to install Long 5 foot plug in cord 2 electrical outlets, 125V 15A Tamper Resistant (TR) outlets Power reset switch 2 USB ports, 5V 2.1A Max Use with ground-fault circuit interrupter (GFCI) outlets only Residential use only Follow all applicable electrical codes ETL Listed Conforms to UL Standard 962A Certified to CAN/CSA Standard C22.2 No. 308

