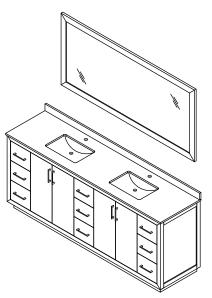
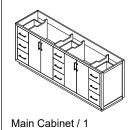


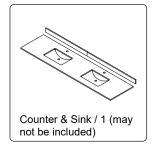
- Prior to installation please check received items against the "Packing List". Please report any missing items to your retailer immediately.
- Protect all surfaces from sharp objects, high heat sources, direct prolonged sunlight and chemical hazards.
- Professional installation recommended.
- Please install on a level surface. If minor door and drawer alignment is required, please follow the easy directions below.
- Backsplash comes in two pieces.

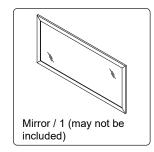


#### PACKING LIST

(Not all components may be included, depending upon your purchase)



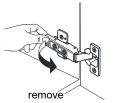


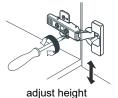


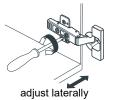


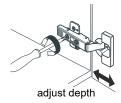
### HOW TO ADJUST HINGES (if required)







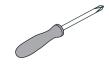




#### **REQUIRED TOOLS NOT IN BOX**













Spirit Level

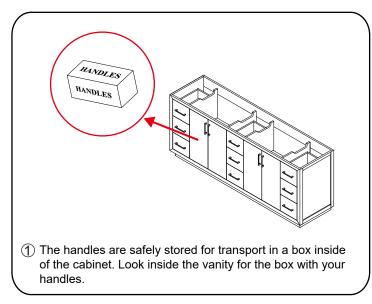
Phillips Screwdriver

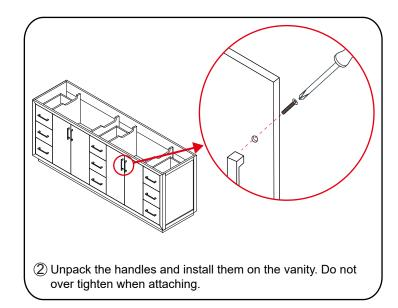
Tape measure

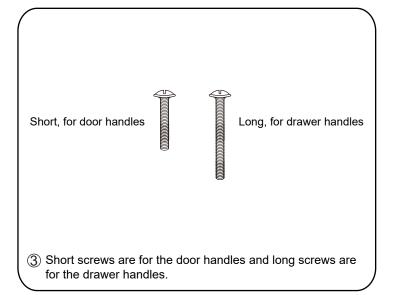
Pencil

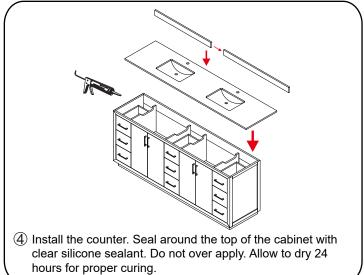
Electric Drill

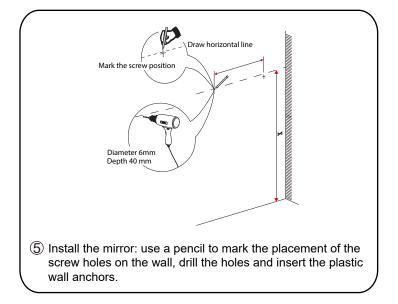
#### INSTALLATION INSTRUCTIONS

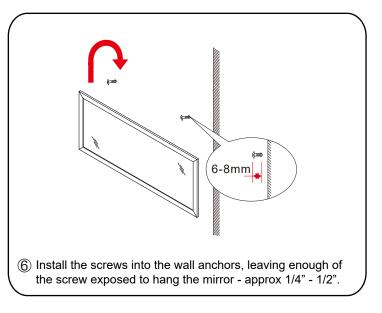




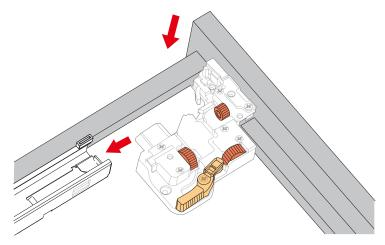






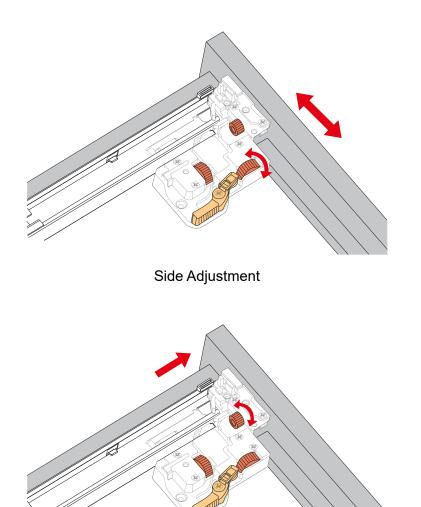


#### HOW TO ADJUST DRAWER SLIDES (if required)



Up and Down Adjustment



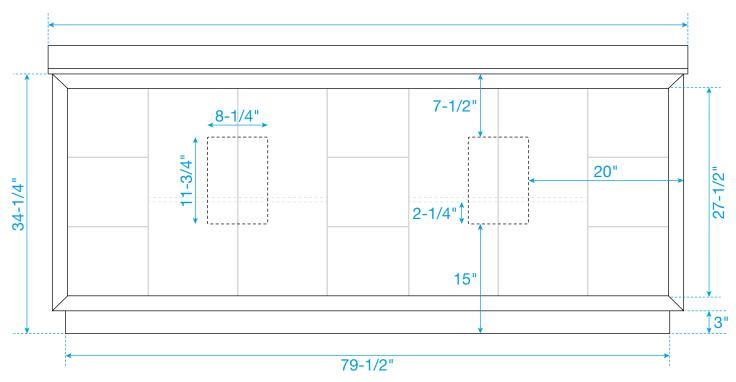


Depth Adjustment



Scan the QR code with your phone to watch detailed video instructions or visit www.wyndhamcollection.com/3dslides

#### **Backboard Cutouts**



\*Note: All measurements are  $\pm$  1/4".

#### Electrical Outlets with Charging Hub

