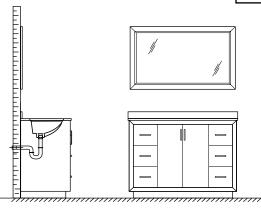
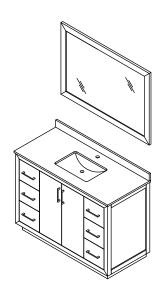
## WYNDHAM COLLECTION

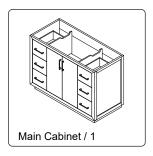


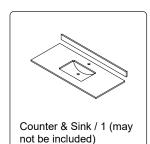
- Prior to installation please check received items against the "Packing List".
  Please report any missing items to your retailer immediately.
- Protect all surfaces from sharp objects, high heat sources, direct prolonged sunlight and chemical hazards.
- Professional installation recommended.
- Please install on a level surface. If minor door and drawer alignment is required, please follow the easy directions below.

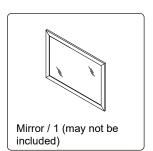


#### **PACKING LIST**

(Not all components may be included, depending upon your purchase)



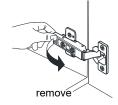


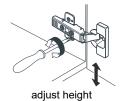


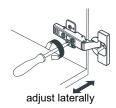


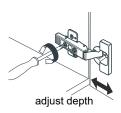
## HOW TO ADJUST HINGES (if required)







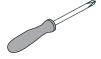




#### REQUIRED TOOLS NOT IN BOX







Phillips Screwdriver



Tape measure



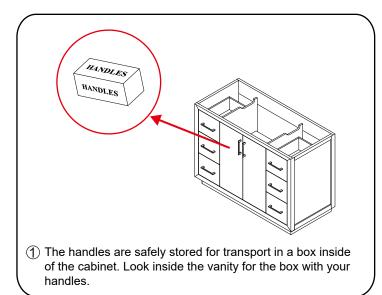
Pencil

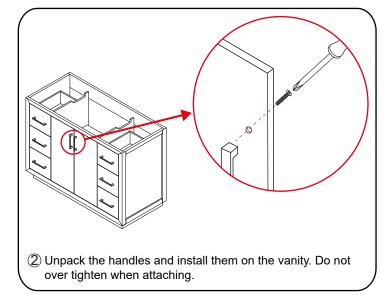


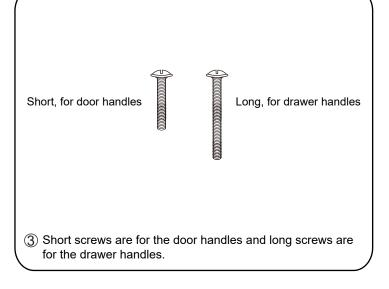
Electric Drill

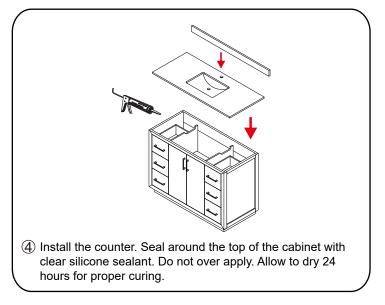


#### INSTALLATION INSTRUCTIONS

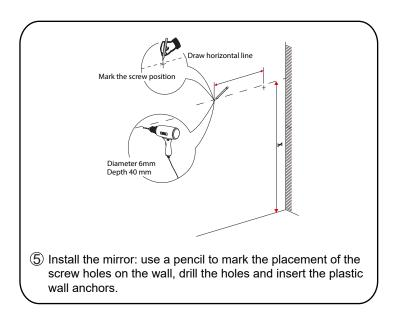


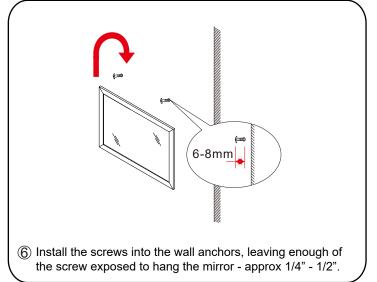




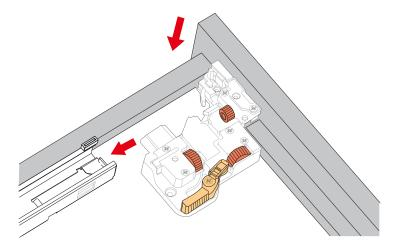


# WYNDHAM COLLECTION



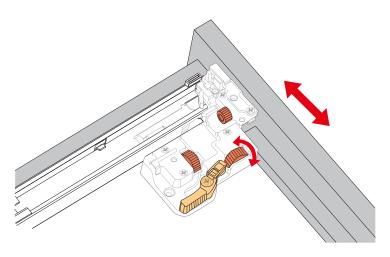


### HOW TO ADJUST DRAWER SLIDES (if required)

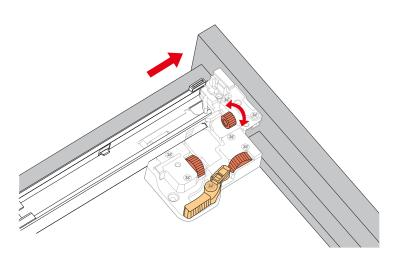


Up and Down Adjustment

# WYNDHAM COLLECTION



Side Adjustment



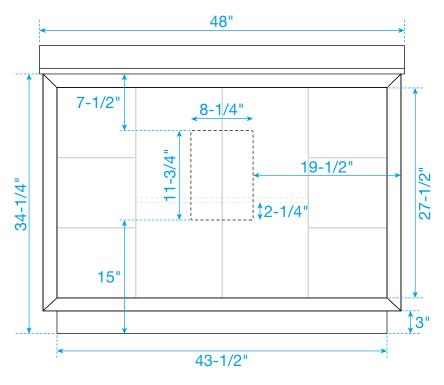
Depth Adjustment



Scan the QR code with your phone to watch detailed video instructions or visit www.wyndhamcollection.com/3dslides



### **Backboard Cutouts**



\*Note: All measurements are  $\pm$  1/4".

### **Electrical Outlets with Charging Hub**

