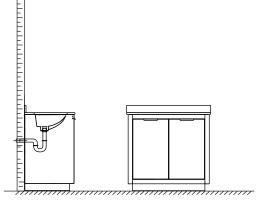
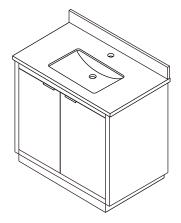
## WYNDHAM Collection



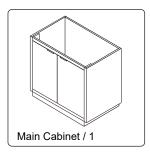
- Prior to installation please check received items against the "Packing List".
  Please report any missing items to your retailer immediately.
- Protect all surfaces from sharp objects, high heat sources, direct prolonged sunlight and chemical hazards.
- Professional installation recommended.
- Please install on a level surface. If minor door and drawer alignment is required, please follow the easy directions below.



### PACKING LIST

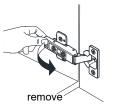
(Not all components may be included, depending upon your purchase)

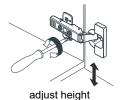


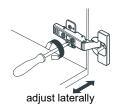


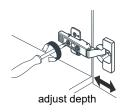
### HOW TO ADJUST HINGES (if required)











### REQUIRED TOOLS NOT IN BOX









Spirit Level

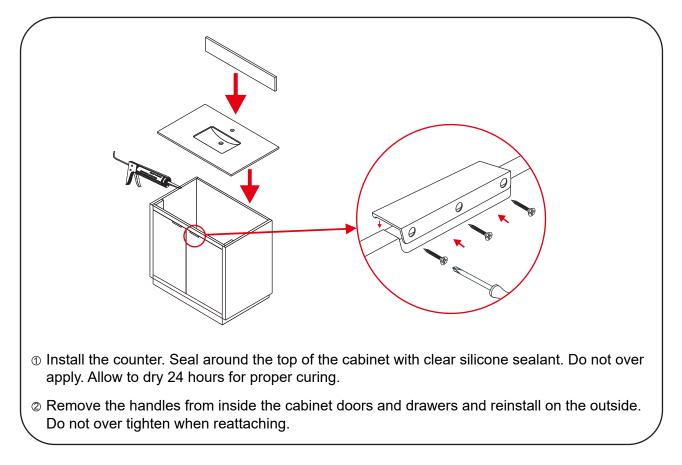


Phillips Screwdriver

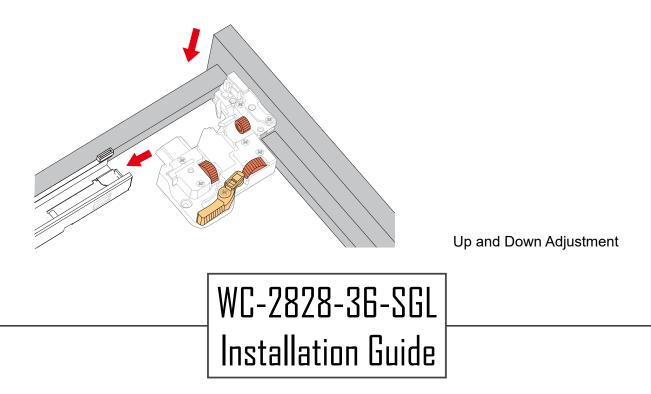


## WYNDHAM Collection

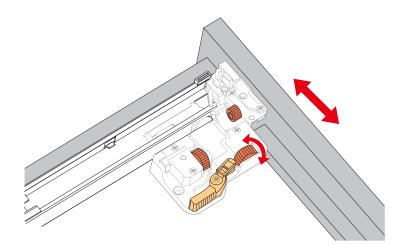
### INSTALLATION INSTRUCTIONS



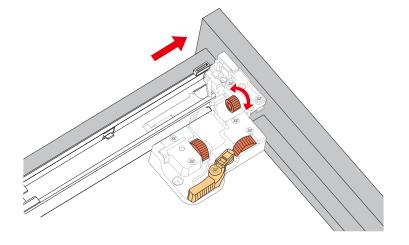
### HOW TO ADJUST DRAWER SLIDES (if required)



# WYNDHAM Collection



Side Adjustment



Depth Adjustment



Scan the QR code with your phone to watch detailed video instructions or visit www.wyndhamcollection.com/3dslides

