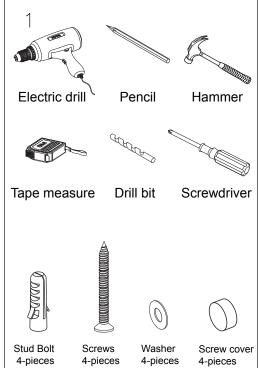
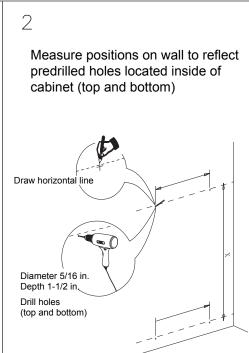
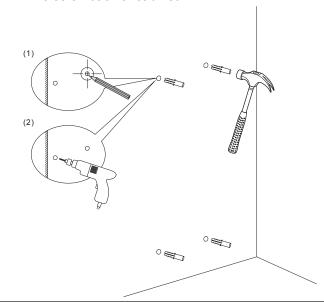
WYNDHAM COLLECTION



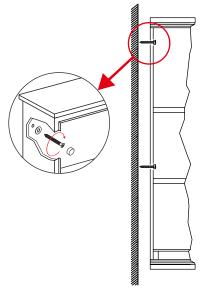




After holes are drilled, hammer in the stud bolts into the holes. Then line up cabinet to match the predrilled holes on back of cabinet.

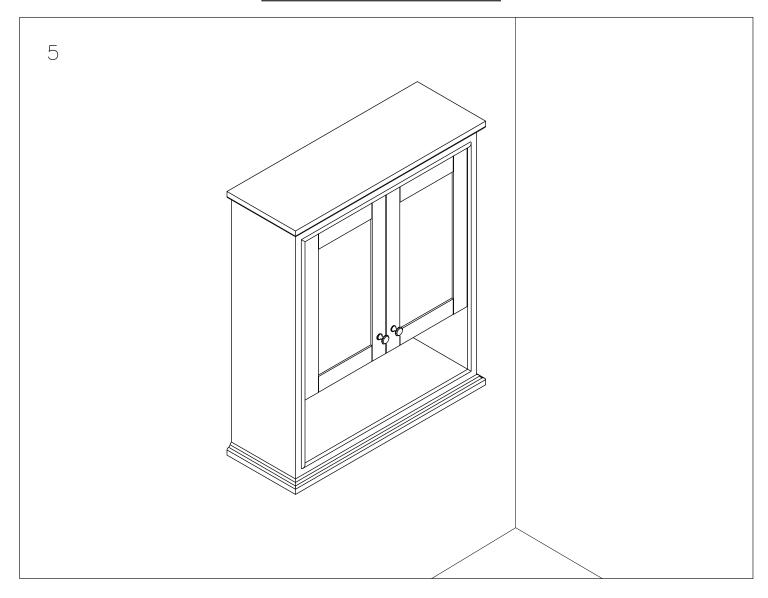


Put screws into the washer through the cabinet holes and tighten with screwdriver till cabinet is secure to the wall.



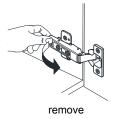
WC-2020-WC INSTALLATION GUIDE

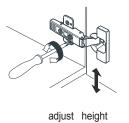
WYNDHAM

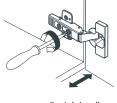


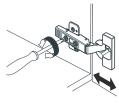
INSTALLATION AND ADJUSTMENT OF HINGES (if required)











adjust laterally

adjust depth

WC-2020-WC INSTALLATION GUIDE