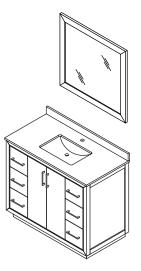


- · Prior to installation please check received items against the "Packing List". Please report any missing items to your retailer immediately.
- Protect all surfaces from sharp objects, high heat sources, direct prolonged sunlight and chemical hazards.
- Professional installation recommended.
- Please install on a level surface. If minor door and drawer alignment is required, please follow the easy directions below.

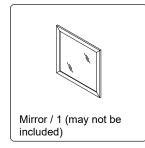


PACKING LIST

(Not all components may be included, depending upon your purchase)





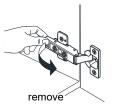


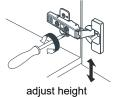


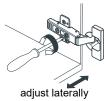
Main Cabinet / 1

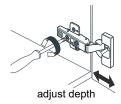
HOW TO ADJUST HINGES (if required)







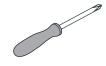




REQUIRED TOOLS NOT IN BOX













Spirit Level

Phillips Screwdriver

WC-1111-42-SGL

Installation Guide

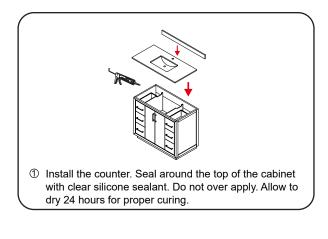
Tape measure

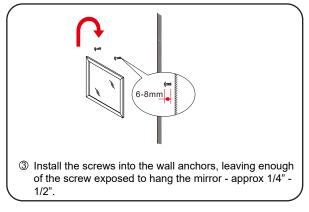
Pencil

Electric Drill

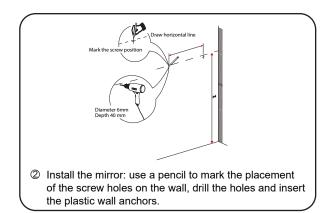
WYNDHAM Collection

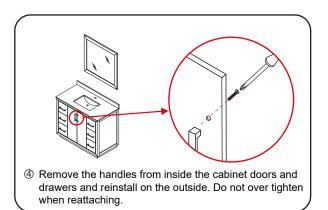
INSTALLATION INSTRUCTIONS

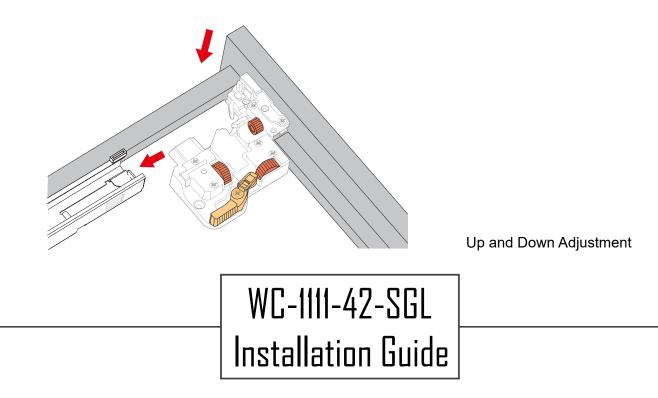




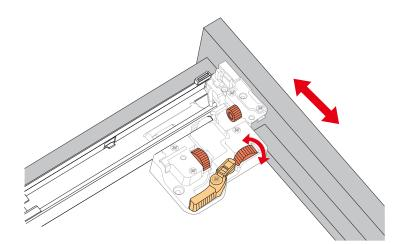
HOW TO ADJUST DRAWER SLIDES (if required)



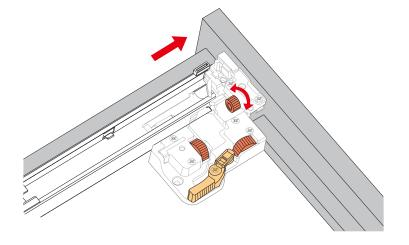




WYNDHAM Collection



Side Adjustment



Depth Adjustment

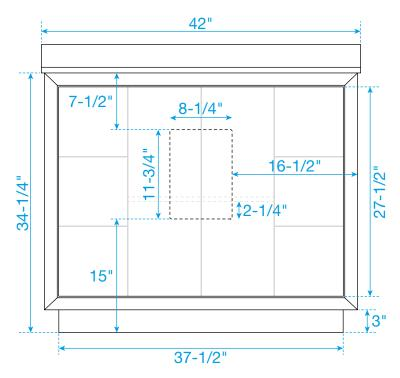


Scan the QR code with your phone to watch detailed video instructions or visit www.wyndhamcollection.com/3dslides



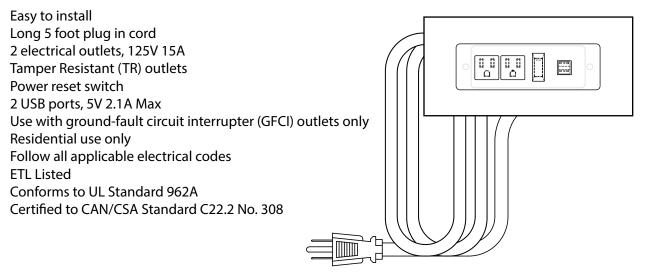
WYNDHAM Collection

Backboard Cutouts



*Note: All measurements are $\pm 1/4$ ".

Electrical Outlets with Charging Hub



WC-1111-42-SGL Installation Guide