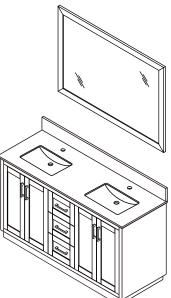
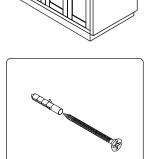


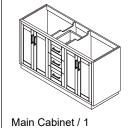
- Prior to installation please check received items against the "Packing List". Please report any missing items to your retailer immediately.
- Protect all surfaces from sharp objects, high heat sources, direct prolonged sunlight and chemical hazards.
- Professional installation recommended.
- Please install on a level surface. If minor door and drawer alignment is required, please follow the easy directions below.
- Backsplash comes in two pieces.





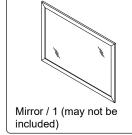
Screws for mirror / 2 (may not be included)

(Not all components may be included, depending upon your purchase)



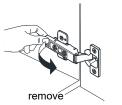
PACKING LIST

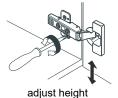




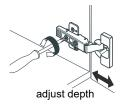
#### HOW TO ADJUST HINGES (if required)











#### REQUIRED TOOLS NOT IN BOX

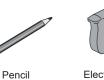






Phillips Screwdriver

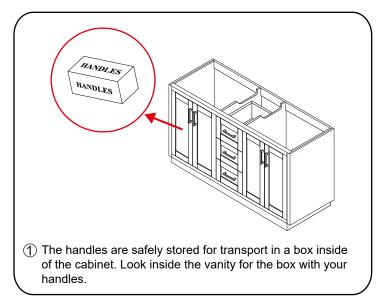


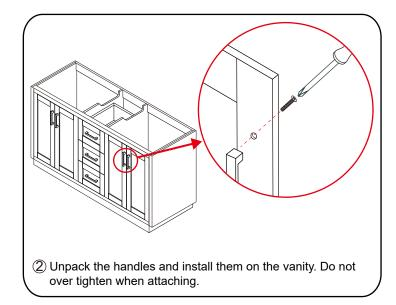


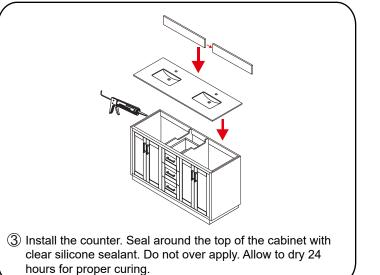


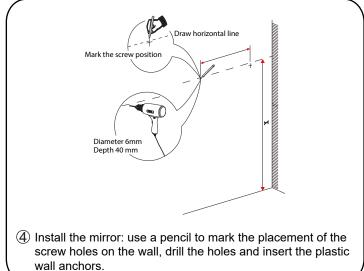
Main Cabinet / 1

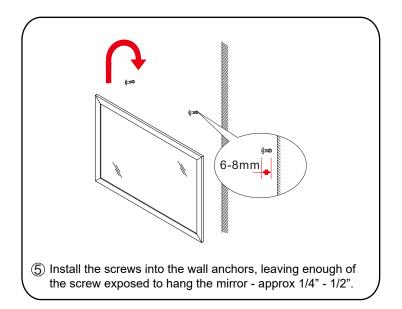
#### INSTALLATION INSTRUCTIONS



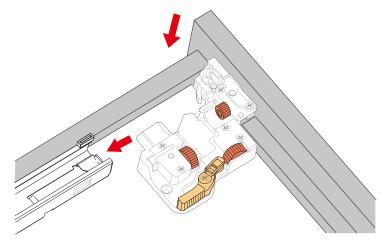




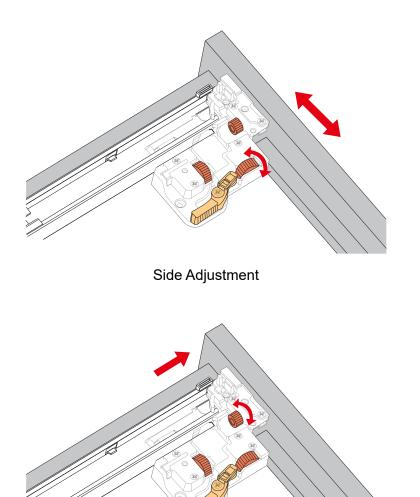




HOW TO ADJUST DRAWER SLIDES (if required)



Up and Down Adjustment



Depth Adjustment



Scan the QR code with your phone to watch detailed video instructions or visit www.wyndhamcollection.com/3dslides